# **Family Disaster Preparedness Planning**

"It is better to take refuge in the Lord than to trust in man."

Psalm 118:18 NIV

In times of natural or man made emergencies or disasters there are several very important "rules of thumb" to understand:

- Disaster Response overwhelms everyone!
- Those who plan and prepare, survive; while those who procrastinate suffer!
- Help only comes when requested!
- Support comes to the Organized Communities!

The Session has established the Congregational Disaster Response Coordinator (CDRC) to assist you and your family to be among those who survive, get help, and support. The CDRC has developed a three part SPC Emergency Operations Plan (EOP) that includes: Disaster Planning and Response for: Natural Disasters (EOP Part 1), Man-Made Disasters (EOP Part 2); plus this "Family Disaster Preparedness Planning Guide (EOP Part 3)." In addition, the EOP Part 3 has also been put on the SPC website (www.spcweb.org) to assist you in your planning efforts.

We encourage you to utilize these planning tools to assist you in being among those who are prepared for any emergency. When preparing, it is best to think first about the basics of survival: fresh water, food, clean air, warmth, and shelter.

Remember that only you may Plan, Prepare, Protect, and Provide for you and your families survival and security!

Should you require assistance in your planning or preparation please feel free to contact our Congregational Disaster Response Coordinator (CDRC) through the church office (843-871-0280).

"But if anyone does not provide for his relatives, and especially for members of his household, he has denied the faith and is worse than an unbeliever."

1 Timothy 5:8 NIV

# **Family Disaster Preparedness Planning**

# **Index**

(June 2019)

Part 1: Potential and Introduction

**Part 2: Family Disaster Preparedness** 

Hurricane Hugo September 21, 1989



# Part 1

# Disaster Potentials For the Summerville Area

# High:

- Hurricane
- Tornado
- Earthquake

## **Moderate:**

- Fire
- Flood
- Train Derailment
- Hazardous Material

# Low:

- Terrorist Attack
- Civil Unrest/Riot
- Ice/Snow Storm
- Aircraft Accident
- Medical-Biological
- Nuclear Accident





## Part 2

# **Family Disaster Preparedness**

(June 2019)

Should a natural or man made disaster occur each family unit should be prepared to take care of its needs for a minimum of three days, but probably for one week without assistance. The following guidelines, checklists, and emergency kits have been developed to assist you in this preparation.

# **Contents**

# **Section 1: Planning for Emergencies – Disasters**

- A. Make a Plan (American Red Cross)
- B. Grab & Go" Emergency Kit Contents (FEMA)
- C. Disaster Planning Guides (SC Emerg Mgt Dept)

## Section 2: Checklists and Forms

- A. Family Emergency Evac Plan (FAM-1)
- **B.** Family Emergency Comm Plan (FAM-2)
- C. Universal Medications Form (FAM-3)
- D. Grab & Go First Aid Supplies Checklist (FAM-4)
- E. Grab & Go Emerg Supplies Checklist (FAM -5)
- F. Hurricane Disaster Checklist (FAM-6)

# **Section 3: Appendices:**

- A. Emergency Food
- **B.** Emergency Water
- C. Survival Tips
- D. Emergency Sanitation



#### Part 2: Section 1 -A



# Make a Plan

Planning ahead will help you have the best possible response to disaster.

**Talk:** Discuss with your family the disasters that can happen where you live. Establish responsibilities for each member of your household and plan to work together as a team. Designate alternates in case someone is absent. If a family member is in the military, also plan for how you would respond if they are deployed. Include the local military bases resources that may be available.

**Plan:** Choose two places to meet after a disaster.

- Right outside your home, in case of a sudden emergency, such as fire.
- Outside your neighborhood, in case you cannot return home or are asked to evacuate your neighborhood.

Choose an out-of-area contact for members of the family to call incase of emergency. The selected contact person should live far enough away that they would be unaffected by the same event, and they should know they are the chosen contact. Remember that during a disaster, if may be easier to make a long distance phone call than a call across town.

Having predetermined meeting places will save time and minimize confusion should your home be affected or if the area is evacuated.

**Learn:** Each adult in your household should learn how and when to turn off utilities such as electricity, water and gas. Ask you local fire department to show you how to use a fire extinguisher.

**Tell:** Everyone in your household where emergency information and supplies are kept. Make copies of the information for everyone to carry with them. Keep the information updated.

**Practice:** Evacuating your home twice a year. Drive your planned evacuation route and plot alternate routes on a map in case main roads are impassible or gridlocked.

**Include Your Pets:** If you must evacuate, take your animals with you. If it is not safe for you to remain, it is not safe for them.

#### Part 2: Section 1 – B

# "Grab & Go" Emergency Kit Contents

In some emergencies, you maybe asked to evacuate with adequate emergency supplies (recommended minimum of 5 -7 days per person). In that case, you'll need have easy-to-carry "Grab & Go" container(s) (i.e. backpack, duffel bag, or small 21-24" aircraft carry-on type bag w/wheels); that are pre-packed and stored in a convenient location.

The FEMA & the American Red Cross recommend that the following be considered for your "Grab & Go" Emergency Kit.

#### **Clothing - Personal Care – Special Needs:**

- Each family member should have at least one change of clothes; an extra pair of shoes; foul weather clothing; personal hygiene and sanitary items; bath towel; and sleeping bag or 2 blankets.
- Babies: Formula, bottles, powdered milk, baby food, diapers, medications, & moist wipes.
- Adults: Extra glasses/contacts, denture supplies, & medications
- Seniors: Extra glasses, extra hearing aid batteries, list of physicians, special equipment (tagged), denture supplies, insurance & MEDICARE cards, and medications.

#### Travel - Contact Information: For recommendations see enclosed forms

- FAM-1: Family Emergency Evacuation Plan
- FAM-2: Family Emergency Plan (Individual Communication Cards)

#### First Aid & Medications: For recommendations see enclosed forms

- FAM-3: Universal Medications Form
- FAM-4: Grab & Go First Aid Supplies Checklist

#### Grab & Go Emergency Kit Supplies: For recommendations see enclosed forms

- FAM-5: Grab & Go Important Documents
- FAM-5: Grab & o Emergency Kit Supplies

#### Water & Food: For recommendations see enclosed forms

• FAM-5: Grab & Go Emergency Kit Supplies

#### Tools & Equipment: For recommendations see enclosed forms

• FAM-5: Optional Emergency Kit Supplies

Clean Air: Red Cross recommends each individual has protection from contaminates & dust.

- N-95 Mask or dense-weave cotton material for nose & mouth protection (each family member)
- Heavyweight plastic garbage bags or plastic sheeting
- Duct tape & scissors

#### **Pets:** No Pets Allowed in Red Cross Shelters.

• See SC Pocket Guide: Emergency Preparedness, pg: 4 for pet evacuation planning & items.


#### Part 2: Section 1-C

# **Disaster Planning Guides and Help**

The South Carolina & FEMA Guides listed below have been developed to assist you in disaster planning and evacuation, if necessary.

- Hurricane Guide (SCEMD)
- Earthquake Guide (SCEMD)
- Severe Winter Weather (SCEMD)
- Preparing your Pets for Emergencies (FEMA)
- FEMA Disaster Assistance [1-800-621-3362 (FEMA)]











# Part 2: Section 2

# \*Checklists and Forms

\*Checklists & Forms May also be Downloaded from SPCWEB.ORG

# **Contents**

# **Section 2: Checklists and Forms**

- A. Family Emergency Evac Plan (FAM-1)
- **B.** Family Emergency Comm Plan (FAM-2)
- C. Universal Medications Form (FAM-3)
- D. Grab & Go First Aid Supplies Checklist (FAM-4)
- E. Grab & Go Emerg Kit Supplies Checklist (FAM-5)
- F. Hurricane Disaster Checklist (FAM-6)



Fami	ly Emergency - Evacuation Plan	(FAM-1)	Date:		In Surge Zone?
	Hurricane Category:	1 - 2	3 - 4	5	Yes:
We Pla	in to Evacuate for: [check all that apply]	Yes No	Yes No	Yes No	No:
Last Na	me, First Name, MI.	Home	Work	Cell	Email
Home A	ddress:				
H of H					
1-Dep					
2-Dep					
3-Dep					
4-Dep					
5-Dep					
6-Dep		-	G 11	0.00	T 11
	Local Emergency Contact(s):	Home:	Cell	Office	Email
Prim					
Address					
2nd Address					
Address	Who to Notify When Leaving Area:	Home:	Cell	Office	Email
Prim	THO to Rothy When Leaving Area.	Home.		Office	- Ingn
Address					
2nd			-		
Address					
3rd					
Address					
	Out-of-Area Emerg Contact &/or Destinations:	Home:	Cell	Office	Email
Prim					
Address					
2nd					
Address					
3rd					
Address					
4th					
Address	D.W. (H.W.D. L.D.L.)		6.11	_	
D .	Rally / Fall Back Points:	Telephone	Cell	Lo	cation
Prim	Local Area: Local Area:				
2nd	Out-of-Area:				
Prim 2nd	Out-of-Area:				
3rd	Out-of-Area:				
W-1	Work 1 (Father):		+		
W-2	Work 2 (Mother):				
Child-1	School 1:				
	School 2:				
	School 3:				
	School 4:				
Child-5	School 5:				
	Shelters (Home and Local):	Telephone		Location	
Home	Shelter-in-Place (SIP) home location will be:				
Prim	Designated:				
2nd	Designated:				
	"Grab & Go" Kits taken with You for 7 Days:	Yes:	No:	Rem	arks
	First Aid Kit and Medications:				
	Food and Water (7 days per person):				
	Clothing + Personal Care + Special Needs:				
	Emergency Equip/Tools + Important Documents:	1			
5	Pet: Cage, Shot Record-Meds, leash, toys, food/water *** PLEASE PROVIDE A COPY OF		TO THE CH	IURCH OFFI	CE **** 8



# Family Emergency Plan



Make sure your family has a plan in case of an emergency. Fill out these cards and give one to each member of your family to make sure they know who to call and where to meet in case of an emergency.

FAM-2

low who to call and where to meet in case of an emerger	ioy.	1 FAITI &	
ADDITIONAL IMPORTANT INFORMATION		ADDITIONAL IMPORTANT INFORMATION	***
	90 05	9 8	
	1 \		
	—		
	—		
	—		
OITA MAOAN I & SABAMUN BUOH 9 TUAT 80 IUFORM ATIOIT		NOITA MRORIA & LINE ORM THOUS WINFORM STION:	ршаа
Family Emergency Dlan	<pre> &lt; FOLD &gt;</pre>	Family Emergency Plan	*****
Family Emergency Plan	<b>P</b>	Fainity Emergency Plan	<b>17</b> *
MERGENCY CONTACT NAME:		EMERGENCY CONTACT NAME:	
LEPHONE:		TELEPHONE:	
JT-OF-TOWN CONTACT NAME:		OUT-OF-TOWN CONTACT NAME:	
LEPHONE:		TELEPHONE:	
EIGHBORHOOD MEETING PLACE:		NEIGHBORHOOD MEETING PLACE:	
ELEPHONE:	—	TELEPHONE:	
THER IMPORTANT INFORMATION:		OTHER IMPORTANT INFORMATION:	
TIEL THE CATACHTER CAMPATION.	—	THE RIM ON ANT IN CRIMATION.	
Ready	,	Rea	dv
DIAL 911 FOR EMERGENCIES	-	DIAL 911 FOR EMERGENCIES	
***************************************	1 2 2 5	`4**	
ADDITIONAL IMPORTANT INFORMATION	= # # # # + + .	ADDITIONAL IMPORTANT INFORMATION	*****
	90 01	/	
	— r		
	— i'		
	—		
	—		
OITA M907 NI & 283 BMU N 9 NOH 9 TNAT RO 9 MI JANOIT	IOOA)	NOTTA M9O 7 NI S 2 R 3 NO THOU THOU THOU S 2 NO THAT PO THAT P	эшаач
THE PROPERTY OF THE PROPERTY O		The Later and La	Contract Con
Family Emergency Plan	<pre> &lt; FOLD &gt;</pre>	Family Emergency Plan	Ť†‡
MERGENCY CONTACT NAME:		EMERGENCY CONTACT NAME:	
ELEPHONE:		TELEPHONE:	
JT-OF-TOWN CONTACT NAME:	_	OUT-OF-TOWN CONTACT NAME:	
ELEPHONE:		TELEPHONE:	
EIGHBORHOOD MEETING PLACE:		NEIGHBORHOOD MEETING PLACE: TELEPHONE:	
THER IMPORTANT INFORMATION:		OTHER IMPORTANT INFORMATION:	
Ready	w/ /	Rea	adv
neady	- ,**	DIAL 911 FOR EMERGENCIES	3

# **UNIVERSAL MEDICATION FORM (FAM-3)**

Date:

Name:		Address:		
Phone Number:				
Birth Date:		Email:		
<b>Emergency Contact/Phones:</b>				
Primary Dr.:				
IMMUNIZATION RE	CORD (Record the	date/year of last dose taken, i	f known)	
	FLU VACCINE(S)	DPT:		
TETANUS – TDAP:				
Pneumococcal Conjugate (PVC-13): PNEUMONIA VACCINE (PPV-23)	HEPATITIS VACCINE		Shingles (1): Shingles (2):	
<b>Blood Type:</b>		Other:		
Allergic To /Describe Reaction:		Other:		
Other:		Other:		
Other:		Other:		

**LIST ALL MEDICINES YOU ARE CURRENTLY TAKING:** Prescription and over-the-counter medications (examples: aspirin, antacids) and herbals (examples: ginseng, gingko). Include medications taken as needed (example: nitroglycerin).

DATE	NAME OF MEDICATION / DOSE	DIRECTIONS: Use patient friendly directions. (Do not use medical abbreviations.)	DATE STOPPED	Notes: Reason for taking / Doctor Name

# **Universal Medical Providers List**

Date:		Medical Pr	oviders	Name:
	I.m.			
Provider	Type	Specialty	Phone	Address
	1			
	1			
<b>D</b>	•	M-11-1D-		<b>N</b> T
Date:	ı	Medical Pr		Name:
Date: Provider	Type	Medical Pr Specialty	oviders Phone	Name: Address
	Type			
	Туре			
	Type			
	Type			
	Туре			
	Туре			
	Type			
	Type			
	Туре			
	Type			

Medication & Pain Relief:   Utensils/Equipment:	Band Aids/Tape/etc:         Medication & Pain Relief:         Utensils/Equipment:           Ace Bandages         Aleve         Bottle Opener (manual)           Adhesive Pads 2"-4"         Alka-Seltzer         Cold /Ice Pack (instant)           Adhesive Tape 1"-2"-4"         Anti Acid         Dust Mask           Band Aids (various size)         Anti-Diarrhea Medication         Emergency Blanket           Butter Fly/Finger BA         Aspirin         Eye/Medicine Dropper           Cotton Balls         Burn Cream         Finger Splints-popsicle           Cue Tips         Cough Syrup-Throat Lozenges         First Aid Manual           Gauze Pads 3 x 3 or 4 x 4         Fiber Laxative         Knife           Gauze Rolls 2 x 4 & 4 x 4         Ibuprofen         Lighter           Skin Closures         Mylant Anti-Gas         Medical Grade Gloves           Triangle Bandage/Sling         Sting Relief Ointment-Lotion         Multipurpose Tool           Syrup of Ipecac         Nail Clipper           Tylenol         Plastic Bags (various size)           Bisinfectants/Pain Relief:         Safety Pins (various size)           Alcohol-Alcohol Rubs         Prescription Medication:           Ammonia Inhalant         Blood Pressure         Snake Bite Kit           Analgesic Crème         Cholesterol <th></th> <th>id Kit (Supplies) FAM-4</th> <th>Date:</th> <th></th>		id Kit (Supplies) FAM-4	Date:	
Aleve Bottle Opener (manual)  Alka-Seltzer Cold /Ice Pack (instant)  Dust Mask  Size) Anti-Diarrhea Medication Emergency Blanket  A Aspirin Eye/Medicine Dropper  Burn Cream Finger Splints-popsicle  Cough Syrup-Throat Lozenges First Aid Manual  At 4 Fiber Laxative Knife  Eve A 4 I Ibuprofen Lighter  Mylanta Anti-Gas Medical Grade Gloves  Sting Relief Ointment-Lotion Multipurpose Tool  Syrup of Ipecac Nail Clipper  Tylenol Plastic Bags (various size)  Razor w/Blades  Safety Pins (various size)  Relief:  Scissors (sm)  Relief:  Contact Lens Supplies Thermometer  Contact Lens Supplies Thermometer  Denture Needs Thermometer  Insulin & Tester  Other Prescription Meds  Oral:  Benzo-Jel  min) Dental Floss  Oral Mirror Hypo Tear Ointment  Eve Care:  Hypo Tear Drops  Oral Mirror  Hypo Tear Drops  Oral Mirror  Hypo Tear Ointment  Eye Scrub	Ace Bandages Adhesive Pads 2"-4" Adhesive Tape 1"-2"-4" Anti Acid Band Aids (various size) Anti-Diarrhea Medication Butter Fly/Finger BA Cotton Balls Cue Tips Cough Syrup-Throat Lozenges Gauze Pads 3 x 3 or 4 x 4 Biuprofen Skin Closures Triangle Bandage/Sling Sing Relief Ointment-Lotion Syrup of Ipecac Tylenol Prescription Medication:  Dissinfectants/Pain Relief: Alcohol-Alcohol Rubs Ammonia Inhalant Blood Pressure Analgesic Crème Antisotic Ointment Contact Lens Supplies Ben Gay Ointment Bio-Freeze Roll-on Unter Tooth Brush-Paste Hypo Tear Ointment Coral Mindiror Tooth Brush-Paste Tooth Pick  Bottle Opener (manual) Alka-Seltzer Cold / Ce Pack (instant) Dust fasc (instant) Dust fasc (instant) Dust fasc (instant) Bout facility Cold / Ce Pack (instant) Dust fasc (instant) Dust fasc (instant) Bout f		Oty Item	<b>Oty Item</b>	<b>Qty</b>
Alka-Seltzer Cold /Ice Pack (instant)  ""-4" Anti Acid Dust Mask size) Anti-Diarrhea Medication Emergency Blanket  A Aspirin Eye/Medicine Dropper  Burn Cream Finger Splints-popsicle Cough Syrup-Throat Lozenges First Aid Manual  " 4 x 4 Fiber Laxative Knife & 4 x 4 Ibuprofen Lighter Mylanta Anti-Gas Medical Grade Gloves Sting Relief Ointment-Lotion Multipurpose Tool Syrup of Ipecac Nail Clipper Tylenol Plastic Bags (various size) Razor w/Blades Safety Pins (various size)  Rakelief: Scissors (sm)  In Relief: Scissors (sm)  Blood Pressure Snake Bite Kit Cholesterol Supplies Thermometer  Contact Lens Supplies Thermometer  Denture Needs Tweezers Insulin & Tester Other Prescription Meds  Oral: Benzo-Jel min) Dental Floss Cidal) Lip Balm Medicated Gel Hypo Tear Drops Oral Mirror Hypo Tear Ointment Eye Care: Hypo Tear Ointment	Adhesive Pads 2"-4" Adhesive Tape 1"-2"-4" Anti Acid Dust Mask Band Aids (various size) Butter Fly/Finger BA Aspirin Cotton Balls Cotton Balls Cotton Balls Gauze Pads 3 x 3 or 4 x 4 Gauze Rolls 2 x 4 & 4 x 4 Ibuprofen Skin Closures Mylanta Anti-Gas String Bandage/Sling String Relief Ointment-Lotion Syrup of Ipecac Nail Clipper Tylenol Plastic Bags (various size)  Disinfectants/Pain Relief: Alcohol-Alcohol Rubs Anti-Bandanta Anti-Gas Bore Cholesterol Sing Cholesterol Sing Belief Kit Sing Clostere  Disinfectants/Pain Relief: Alcohol-Alcohol Rubs Antibotic Ointment Contact Lens Supplies Ben Gay Ointment Insulin & Tester Bio-Freeze Roll-on Henorrhoidal Med-Wipes Hydrogen Peroxide Iodin Ball Benzo-Jel Sun Screen Medicated Gel Hypo Tear Drops Hypo Tear Drops Oral Mirror Hypo Tear Drops Hypo Tear Ointment Tooth Brush-Paste Eye Scrub Tooth Pick  Anti-Ood Dust Mask Bust Mask Bust Mask Bust Mashael Bust Mask Bust Mashael Bust Mask Bust Manual Bust Mask Bust Mashael Bust Mask Bust Manual Bust Mask Knife Buyer Medical Grade Gloves Knife Buyer Splints-popsicle Cold Raze Medical Grade Gloves Multipurpose Tool Spints Acid Acid Gel Hypo Tear Drops Oral Mirror Hypo Tear Ointment Tooth Brush-Paste Eye Scrub	Band Aids/Tape/etc:	<b>Medication &amp; Pain Relief</b>	<b>Utensils/Equipment:</b>	
Anti-Acid   Dust Mask   Emergency Blanket	Adhesive Tape 1"-2"-4" Band Aids (various size) Band Aids (various size) Band Aids (various size) Anti-Diarrhea Medication Emergency Blanket Eye/Medicine Dropper Cotton Balls Burn Cream Cough Syrup-Throat Lozenges Gauze Pads 3 x 3 or 4 x 4 Fiber Laxative Gauze Pads 3 x 3 or 4 x 4 Ibuprofen Skin Closures Mylanta Anti-Gas Medical Grade Gloves Mylanta Anti-Gas Medical Grade Gloves Mylanta Anti-Gas Medical Grade Gloves Multipurpose Tool Syrup of Ipecac Nail Clipper Tylenol Plastic Bags (various size)  Disinfectants/Pain Relief: Alcohol-Alcohol Rubs Ammonia Inhalant Analgesic Crème Antibiotic Ointment Antiseptic Medic Spray Ben Gay Ointment Bio-Freeze Roll-on Hend Sanitizer Hemorrhoidal Med-Wipes Hydrogen Peroxide Iodine Scrub Petroleum Jelly Sun Screen (SPF30 min) Towelettes (Germicidal) Tooth Pick  Anothol-Pick  Anothol-Pick  Anothol-Pick  Anothol-Pick  Anothol-Pick  Dust Mask Emergency Blanket Experdedicine Dropper First Aid Manual Experdedicine Dropper First Aid Manual Firger Splints-popsicle Nintiger Splints-popsicle Nultipurpose Tool Nulti		Aleve		
size) Anti-Diarrhea Medication Emergency Blanket A Aspirin Eye/Medicine Dropper Burn Cream Finger Splints-popsicle r 4 x 4 Fiber Laxative Knife & 4 x 4 Ibuprofen Lighter Mylanta Anti-Gas Medical Grade Gloves Ging Sting Relief Ointment-Lotion Multipurpose Tool Syrup of Ipecac Nail Clipper Tylenol Plastic Bags (various size) Razor w/Blades Safety Pins (various size)  Relief: Scissors (sm)  Blood Pressure Snake Bite Kit Cholesterol Super Glue t Contact Lens Supplies Thermometer pray Denture Needs Tweezers Insulin & Tester Other Prescription Meds  Oral: Benzo-Jel min) Dental Floss Cidal) Lip Balm Medicated Gel Hypo Tear Drops Oral Mirror Hypo Tear Ointment Eye Care: Hypo Tear Ointment Finger Splinket Finger Splin	Band Aids (various size) Butter Fly/Finger BA Aspirin Cotton Balls Burn Cream Finger Splints-popsicle Cue Tips Cough Syrup-Throat Lozenges First Aid Manual Gauze Pads 3 x 3 or 4 x 4 Fiber Laxative Gauze Rolls 2 x 4 & 4 x 4 Ibuprofen Mylanta Anti-Gas Medical Grade Gloves Triangle Bandage/Sling Sting Relief Ointment-Lotion Syrup of Ipecac Tylenol Plastic Bags (various size)  Disinfectants/Pain Relief: Alcohol-Alcohol Rubs Anmonia Inhalant Blood Pressure Antiseptic Medic Spray Ben Gay Ointment Insulin & Tester Bio-Freeze Roll-on Hendra Mondal Hand Sanitizer Hemorrhoidal Med-Wipes Hydrogen Peroxide Iodine Scrub Oral: Medical Grade Gloves Multipurpose Tool Multipurpose Tool Multipurpose Tool Nail Clipper Plastic Bags (various size) Scissors (sm) Aclohol-Alcohol Rubs Safety Pins (various size) Scissors (sm) Sewing kit Sewing kit Sewing kit  Analgesic Crème Cholesterol Super Glue Thermometer Antiseptic Medic Spray Ben Gay Ointment Insulin & Tester Bio-Freeze Roll-on Henorrhoidal Med-Wipes Hydrogen Peroxide Iodine Scrub Petroleum Jelly Benzo-Jel Sun Screen (SPF30 min) Towelettes (Germicidal) Lip Balm Medicated Gel Hypo Tear Ointment Tooth Brush-Paste Eye Scrub Tooth Pick  Emergency Blanket Eye Medical Eplanted Finger Splints-popicale Eighter Shinter Finger Splints-popicale Finger Splints-popicale Finger Splints-popicale Finger Splints-popicale Finger Splints-popical Finger Splints-popica		Alka-Seltzer	` /	
A Aspirin Eye/Medicine Dropper Burn Cream Finger Splints-popsicle Cough Syrup-Throat Lozenges First Aid Manual As 4 4 Fiber Laxative Knife As 4 x 4 Ilbuprofen Lighter Mylanta Anti-Gas Medical Grade Gloves Sting Relief Ointment-Lotion Multipurpose Tool Syrup of Ipecae Nail Clipper Tylenol Plastic Bags (various size) Razor w/Blades Safety Pins (various size)  Relief: Cholesterol Scissors (sm) Super Glue Tontact Lens Supplies Thermometer  Denture Needs Insulin & Tester Other Prescription Meds  Otal: Benzo-Jel Didall Lip Balm Medicated Gel Hypo Tear Drops Oral Mirror Tooth Brush-Paste Eye Scrub  First Aid Manual Finger Splints-popsicle First Aid Manual Finger Splints-popsicle First Aid Manual Finger Splints-popsicle First Aid Manual First Aid Aid First Aid Aid First Aid	Butter Fly/Finger BA Cotton Balls Burn Cream Cotton Balls Burn Cream Gouze Pads 3 x 3 or 4 x 4 Fiber Laxative Gauze Pads 3 x 3 or 4 x 4 Fiber Laxative Gauze Rolls 2 x 4 & 4 x 4 Ibuprofen Skin Closures Mylanta Anti-Gas Multipurpose Tool Syrup of Ipecae Tylenol Syrup of Ipecae Anazor w/Blades Safety Pins (various size) Prescription Medication: Analgesic Crème Antiseptic Medic Spray Ben Gay Ointment Insulin & Tester Ben Gay Ointment Ben Gay Ointment Hemorrhoidal Med-Wipes Hydrogen Peroxide Iodine Scrub Petroleum Jelly Sun Screen (SPF30 min) Tooth Brush-Paste Todus Manual Finger Splints-popsicle First Aid Manual First Aid First Aid First Aid First Aid Manual First Aid First Aid First Aid Manual First Aid First Aid First Aid Manual First Aid First Aid Manual First Aid F				
Burn Cream Cough Syrup-Throat Lozenges First Aid Manual Fiber Laxative Knife & 4 x 4 Fiber Laxative Knife  & 4 x 4 Ibuprofen Mylanta Anti-Gas Sting Relief Ointment-Lotion Syrup of Ipecac Tylenol Plastic Bags (various size) Razor w/Blades Safety Pins (various size) Razor w/Blades Safety Pins (various size)  Relief: Scissors (sm) Super Glue Contact Lens Supplies Thermometer Denture Needs Insulin & Tester Other Prescription Meds  Other Prescription Meds  Other Prescription Meds  Eve Care: Medicated Gel Hypo Tear Ointment First Aid Manual First Aid Aid First First Aid Manual First First Aid Manual First First Aid Manual First First Aid Picher First	Cotton Balls Cue Tips Cough Syrup-Throat Lozenges First Aid Manual Gauze Pads 3 x 3 or 4 x 4 Fiber Laxative Gauze Rolls 2 x 4 & 4 x 4 Ibuprofen Skin Closures Mylanta Anti-Gas Medical Grade Gloves Mylanta Anti-Gas Multipurpose Tool Syrup of Ipecac Tylenol Syrup of Ipecac Plastic Bags (various size) Razor w/Blades Safety Pins (various size) Scissors (sm) Alcohol-Alcohol Rubs Ammonia Inhalant Blood Pressure Antisptic Medic Spray Ben Gay Ointment Bio-Freeze Roll-on Hand Sanitizer Hemorrhoidal Med-Wipes Heydrogen Peroxide Iodine Scrub Petroleum Jelly Sun Screen (SPF30 min) Towlettes (Germicidal) Tooth Pick  Finger Splints-popsicle First Aid Manual Finst Aid Manual First Aid Manual Knife Medical Gale Fist Aid Manual Knife Knife Medical Gale Hypo Tear Drops Oral Mirror Hypo Tear Ointment Tooth Brush-Paste Eye Scrub		Anti-Diarrhea Medication		
Cough Syrup-Throat Lozenges  First Aid Manual  Fiber Laxative  & 4 x 4  Fiber Laxative  & 4 x 4  Fiber Laxative  Knife  & 4 x 4  Buprofen  Mylanta Anti-Gas  Medical Grade Gloves  Sting Relief Ointment-Lotion  Syrup of Ipecac  Tylenol  Plastic Bags (various size)  Razor wBlades  Safety Pins (various size)  Relief:  Scissors (sm)  Sewing kit  Blood Pressure  Cholesterol  Contact Lens Supplies  Thermometer  pray  Denture Needs  Insulin & Tester  Other Prescription Meds  Other Prescription Meds  Dental Floss  First Aid Manual  Knife  Knife  Lighter  Medicated Gel  Hypo Tear Drops  Oral Mirror  Hypo Tear Ointment  Eye Scrub	Cue Tips Gauze Pads 3 x 3 or 4 x 4 Fiber Laxative Gauze Rolls 2 x 4 & 4 x 4 Ibuprofen Skin Closures Mylanta Anti-Gas Medical Grade Gloves Mylanta Anti-Gas Medical Grade Gloves Multipurpose Tool Multipurpose Too	<u> </u>	Aspirin		
rd x 4	Gauze Pads 3 x 3 or 4 x 4 Gauze Rolls 2 x 4 & 4 x 4 Ibuprofen Skin Closures Mylanta Anti-Gas Multipurpose Tool Syrup of Ipecae Tylenol Plastic Bags (various size) Razor w/Blades Safety Pins (various size) Scissors (sm) Alcohol-Alcohol Rubs Anmonia Inhalant Blood Pressure Antiseptic Medic Spray Ben Gay Ointment Bio-Freeze Roll-on Hemorrhoidal Med-Wipes Hydrogen Peroxide Iou Medicated Gel Iou Balm Benzo-Jel Sure Care: Medical Grade Gloves Multipurpose Tool Multipurpose Tool Nail Clipper Plastic Bags (various size) Safety Pins (various size) Scissors (sm) Sewing kit Scissors (sm) Sewing kit Super Glue Antionic Ointment Contact Lens Supplies Thermometer Antiseptic Medic Spray Denture Needs Tweezers  Bio-Freeze Roll-on Uother Prescription Meds  Hemorrhoidal Med-Wipes Hydrogen Peroxide Iodine Scrub Petroleum Jelly Benzo-Jel Sun Screen (SPF30 min) Dental Floss Tooth Brush-Paste Tooth Pick  Tooth Pick  Knife  Knife Knife  Knife Knife Kedical Grade Gloves Multipurpose Medical Grade Gloves Multipurpose Natil Clipper Natil Clipper Natil Clipper Natil Clipper Natil Clipper Safety Medication: Sewing kit Sew	Cotton Balls			
Lighter   Mylanta Anti-Gas   Medical Grade Gloves	Gauze Rolls 2 x 4 & 4 x 4  Skin Closures  Mylanta Anti-Gas  Sting Relief Ointment-Lotion  Syrup of Ipecac  Tylenol  Disinfectants/Pain Relief: Alcohol-Alcohol Rubs  Ammonia Inhalant  Analgesic Crème  Antiseptic Medic Spray  Ben Gay Ointment  Bio-Freeze Roll-on  Hemorrhoidal Med-Wipes  Hydrogen Peroxide  Iodine Scrub  Petroleum Jelly Sun Screen (SPF30 min)  Towelettes (Germicidal)  Tooth Brush-Paste  Insulin & Relief Ointment  Multipurpose Medical Grade Gloves  Multipurpose  Medical Grade Gloves  Multipurpose  Medical Grade Gloves  Multipurpose  Medical Grade Gloves  Multipurpose  Medical Grade Gloves  Multipurpose  Medical Grade Gloves  Multipurpose  Medical Grade Gloves  Multipurpose  Medical Grade Gloves  Medicated Gel  Hypo Tear Drops  Grat Mirror  Hypo Tear Drops  Fye Scrub  Tooth Pick	Cue Tips	Cough Syrup-Throat Lozenge	First Aid Manual	
Mylanta Anti-Gas Sting Relief Ointment-Lotion Multipurpose Tool Syrup of Ipecac Tylenol Plastic Bags (various size) Razor w/Blades Safety Pins (various size) Scissors (sm) Sewing kit Blood Pressure Cholesterol Super Glue Contact Lens Supplies Thermometer Denture Needs Insulin & Tester Other Prescription Meds  Oral: Benzo-Jel min) Dental Floss Gidal) Lip Balm Medicated Gel Mylanta Anti-Gas Medical Grade Gloves Multipurpose Tool Multipurpose Mul	Skin Closures Mylanta Anti-Gas Medical Grade Gloves Triangle Bandage/Sling Sting Relief Ointment-Lotion Syrup of Ipecac Tylenol Plastic Bags (various size) Razor w'Blades Safety Pins (various size) Scissors (sm) Alcohol-Alcohol Rubs Prescription Medication: Anmonia Inhalant Blood Pressure Antibiotic Ointment Contact Lens Supplies Ben Gay Ointment Insulin & Tester Bio-Freeze Roll-on Hemorrhoidal Med-Wipes Hydrogen Peroxide Iodine Scrub Sun Screen (SPF30 min) Dental Floss Towelettes (Germicidal) Tooth Brush-Paste Tooth Pick  Multipurpose Tool Malcipurpose Tool Medication Serving Medication: Sewing kit	Gauze Pads 3 x 3 or 4 x 4	Fiber Laxative	Knife	
Sting Relief Ointment-Lotion Syrup of Ipecac Nail Clipper Tylenol Plastic Bags (various size) Razor w/Blades Safety Pins (various size) Scissors (sm) Subs Prescription Medication: Sewing kit Blood Pressure Cholesterol Contact Lens Supplies Thermometer Denture Needs Insulin & Tester Other Prescription Meds  Oral: Benzo-Jel min) Dental Floss Gidal) Lip Balm Eve Care: Medicated Gel Hypo Tear Drops Oral Mirror Hypo Tear Ointment Tooth Brush-Paste Eye Scrub	Triangle Bandage/Sling  Sting Relief Ointment-Lotion  Syrup of Ipecac  Tylenol  Razor w/Blades  Safety Pins (various size)  Scissors (sm)  Alcohol-Alcohol Rubs  Ammonia Inhalant  Analgesic Crème  Antiseptic Medic Spray  Ben Gay Ointment  Bio-Freeze Roll-on  Hand Sanitizer  Hemorrhoidal Med-Wipes Hydrogen Peroxide  Iodine Scrub  Oral:  Peroleum Jelly  Sun Screen (SPF30 min)  Towelettes (Germicidal)  Sting Relief Ointment Anal Multipurpose Tool  Nail Clipper  Plastic Bags (various size)  Razor w/Blades  Safety Pins (various size)  Scissors (sm)  Sewing kit  Sewing kit  Sewing kit  Sewing kit  Sewing kit  Sewing kit  Super Glue  Thermometer  Antiseptic Medic Spray  Denture Needs  Tweezers  Bio-Freze Roll-on  Other Prescription Meds  Dental Floss  Towelettes (Germicidal)  Lip Balm  Eve Care:  Medicated Gel  Hypo Tear Drops  Oral Mirror  Hypo Tear Ointment  Tooth Brush-Paste  Eye Scrub	Gauze Rolls 2 x 4 & 4 x 4	Ibuprofen	Lighter	
Syrup of Ipecac Tylenol Plastic Bags (various size) Razor w/Blades Safety Pins (various size) Scissors (sm) Subs Prescription Medication: Sewing kit Blood Pressure Cholesterol Super Glue Thermometer Denture Needs Insulin & Tester Other Prescription Meds  Oral: Benzo-Jel Dental Floss Sidal) Lip Balm Medicated Gel Wipes Tylenol Plastic Bags (various size) Razor w/Blades Safety Pins (various size) Scissors (sm) Sewing kit Sewing kit Super Glue Thermometer Therm	Syrup of Ipecac Tylenol Tylenol Plastic Bags (various size) Razor w/Blades Safety Pins (various size) Scissors (sm) Alcohol-Alcohol Rubs Ammonia Inhalant Analgesic Crème Antiseptic Medic Spray Ben Gay Ointment Bio-Freeze Roll-on Hand Sanitizer Hemorrhoidal Med-Wipes Hydrogen Peroxide Iodine Scrub Petroleum Jelly Sun Screen (SPF30 min) Towelettes (Germicidal) Fersor Peroxide Tylenol  Razor w/Blades Razor w/Blades Safety Pins (various size) Safety Pins (various size) Scissors (sm) Prescription Medication: Sewing kit Scissors (sm) Scissors (sm) Scissors (sm) Sewing kit Scissors (sm) Scissors (sm) Scissors (sm) Scistors (sm) Scissors (sm) Scistors (sm) Scistors (sm) Scissors (sm) Scistors (sm)	Skin Closures			
Tylenol Plastic Bags (various size) Razor w/Blades Safety Pins (various size) Scissors (sm) Subs Prescription Medication: Sewing kit Blood Pressure Cholesterol Super Glue Thermometer Denture Needs Insulin & Tester Other Prescription Meds  Oral: Benzo-Jel Dental Floss Eddal) Lip Balm Medicated Gel Oral Mirror Hypo Tear Ointment Tooth Brush-Paste  Plastic Bags (various size) Razor w/Blades Safety Pins (various size) Safety P	Tylenol Plastic Bags (various size) Razor w/Blades Safety Pins (various size) Scissors (sm) Alcohol-Alcohol Rubs Alcohol-Alcohol Rubs Ammonia Inhalant Blood Pressure Cholesterol Antibiotic Ointment Antibiotic Ointment Contact Lens Supplies Ben Gay Ointment Insulin & Tester Bio-Freeze Roll-on Hemorrhoidal Med-Wipes Hydrogen Peroxide Iodine Scrub Petroleum Jelly Sun Screen (SPF30 min) Towelettes (Germicidal) Tylenol Plastic Bags (various size) Razor w/Blades Safety Pins (various size) Scissors (sm) Sake Bite Kit Snake Bite Kit Snake Bite Kit Snake Bite Kit Thermometer Supper Glue Thermometer Thermometer Other Prescription Meds Tweezers  Hermorrhoidal Med-Wipes Hydrogen Peroxide Iodine Scrub Petroleum Jelly Sun Screen (SPF30 min) Towelettes (Germicidal) Lip Balm Lip Balm Lye Care: Hypo Tear Drops Oral Mirror Hypo Tear Ointment Tooth Brush-Paste Eye Scrub Tooth Pick	Triangle Bandage/Sling	Sting Relief Ointment-Lotion	Multipurpose Tool	
Razor w/Blades Safety Pins (various size) Scissors (sm) Subs Prescription Medication: Sewing kit Blood Pressure Cholesterol Super Glue Contact Lens Supplies Thermometer Denture Needs Insulin & Tester Other Prescription Meds  Oral: Benzo-Jel min) Dental Floss idal) Lip Balm Medicated Gel Oral Mirror Hypo Tear Ointment Tooth Brush-Paste  Razor w/Blades Safety Pins (various size) Scissors (sm) Sewing kit Sewing kit Super Glue Thermometer Thermometer Thermometer Thermometer Thermometer Toathe Rite Super Glue Thermometer	Razor w/Blades Safety Pins (various size) Disinfectants/Pain Relief: Alcohol-Alcohol Rubs Alcohol-Alcohol Rubs Ammonia Inhalant Blood Pressure Cholesterol Antibiotic Ointment Contact Lens Supplies Antiseptic Medic Spray Ben Gay Ointment Bio-Freeze Roll-on Hand Sanitizer Hemorrhoidal Med-Wipes Hydrogen Peroxide Iodine Scrub Petroleum Jelly Sun Screen (SPF30 min) Towelettes (Germicidal) District Safety Prescription Redicated Gel Touth Pick Razor w/Blades Safety Pins (various size) Sains Bit Kit Analogs Bit Kit				
Relief:  In Scissors (sm)  Sewing kit  Snake Bite Kit  Snake Bite Kit  Super Glue  Thermometer  Thermometer  Thermometer  Tweezers  Insulin & Tester  Other Prescription Meds  In Relief:	Safety Pins (various size)		Tylenol		
Scissors (sm)   Sewing kit	Disinfectants/Pain Relief:         Alcohol-Alcohol Rubs       Prescription Medication:       Sewing kit         Ammonia Inhalant       Blood Pressure       Snake Bite Kit         Analgesic Crème       Cholesterol       Super Glue         Antisoptic Medic Spray       Denture Needs       Thermometer         Antiseptic Medic Spray       Denture Needs       Tweezers         Ben Gay Ointment       Insulin & Tester       Insulin & Tester         Bio-Freeze Roll-on       Other Prescription Meds       Insulin & Tester         Hemorrhoidal Med-Wipes       Insulin & Tester       Insulin & Tester         Hemorrhoidal Med-Wipes       Insulin & Tester </td <td></td> <td></td> <td>Razor w/Blades</td> <td></td>			Razor w/Blades	
Scissors (sm)   Sewing kit	Disinfectants/Pain Relief:         Alcohol-Alcohol Rubs       Prescription Medication:       Sewing kit         Ammonia Inhalant       Blood Pressure       Snake Bite Kit         Analgesic Crème       Cholesterol       Super Glue         Antisoptic Medic Spray       Denture Needs       Thermometer         Antiseptic Medic Spray       Denture Needs       Tweezers         Ben Gay Ointment       Insulin & Tester       Insulin & Tester         Bio-Freeze Roll-on       Other Prescription Meds       Insulin & Tester         Hemorrhoidal Med-Wipes       Insulin & Tester       Insulin & Tester         Hemorrhoidal Med-Wipes       Insulin & Tester </td <td></td> <td></td> <td>Safety Pins (various size)</td> <td></td>			Safety Pins (various size)	
Blood Pressure Cholesterol Cholesterol Super Glue Thermometer Denture Needs Insulin & Tester Other Prescription Meds   Oral: Benzo-Jel min) Dental Floss Eidal) Lip Balm Medicated Gel Oral Mirror Medicated Gel Oral Mirror Tooth Brush-Paste Sewing kit Sewing kit Sewing kit Sewing kit Snake Bite Kit Super Glue Thermometer Thermomet	Alcohol-Alcohol Rubs Ammonia Inhalant Blood Pressure Cholesterol Super Glue Antibiotic Ointment Antiseptic Medic Spray Ben Gay Ointment Bio-Freeze Roll-on Hamorrhoidal Med-Wipes Hydrogen Peroxide Iodine Scrub Petroleum Jelly Sun Screen (SPF30 min) Towelettes (Germicidal)  Dral:  Medicated Gel Medicated Medicated Gel Medicated Medicated Medicated Medicated Medicate	<b>Disinfectants/Pain Relief:</b>			
Blood Pressure Cholesterol Super Glue Thermometer Denture Needs Insulin & Tester Other Prescription Meds  Wipes  Oral: Benzo-Jel min) Dental Floss Sidal) Lip Balm Medicated Gel Oral Mirror Tooth Brush-Paste  Super Glue Thermometer The	Ammonia Inhalant Blood Pressure Cholesterol Super Glue Antibiotic Ointment Contact Lens Supplies Thermometer Antiseptic Medic Spray Denture Needs Tweezers Ben Gay Ointment Bio-Freeze Roll-on Hand Sanitizer Hemorrhoidal Med-Wipes Hydrogen Peroxide Iodine Scrub Petroleum Jelly Sun Screen (SPF30 min) Towelettes (Germicidal) Doral Mirror Doral Mirror Hypo Tear Ointment Tooth Brush-Paste Tooth Pick  Super Glue Super Glue Thermometer Thermo	Alcohol-Alcohol Rubs	<b>Prescription Medication:</b>	` /	
t Contact Lens Supplies Thermometer pray Denture Needs Tweezers Insulin & Tester Other Prescription Meds  -Wipes  Oral: Benzo-Jel min) Dental Floss cidal) Lip Balm Medicated Gel Oral Mirror Tooth Brush-Paste  Eye Scrub  Thermometer Tweezers Tweezers  Tweezers  Fye Care: Hypo Tear Drops Hypo Tear Ointment Eye Scrub	Antibiotic Ointment  Antiseptic Medic Spray  Ben Gay Ointment  Bio-Freeze Roll-on  Hand Sanitizer  Hemorrhoidal Med-Wipes  Hydrogen Peroxide  Iodine Scrub  Petroleum Jelly  Sun Screen (SPF30 min)  Towelettes (Germicidal)  Dental Floss  Oral Mirror  Medicated Gel  Oral Mirror  Tooth Brush-Paste  Tooth Pick  Tweezers  Thermometer  Thermometer  Tweezers  Thermometer  Thermometer  Tweezers  Thermometer  Tweezers  Tweezers  Thermometer  Therefore  Thermometer  Therefore  Therefore  Therefore  Thermometer  Therefore  Therefore  Thermometer  Therefore  Theref	Ammonia Inhalant	Blood Pressure		
t Contact Lens Supplies Thermometer pray Denture Needs Tweezers Insulin & Tester Other Prescription Meds  -Wipes  Oral: Benzo-Jel min) Dental Floss cidal) Lip Balm Medicated Gel Oral Mirror Tooth Brush-Paste  Eye Scrub  Thermometer Tweezers Tweezers  Tweezers  Function  Tweezers  Tweezers  Function  Tweezers  Tweezers  Tweezers  Function  Tweezers  Tweezers  Function  Tweezers  Tweezers  Function  Tweezers  Tweezers  Fye Care:  Hypo Tear Drops Hypo Tear Ointment  Eye Scrub	Antibiotic Ointment  Antiseptic Medic Spray  Ben Gay Ointment  Bio-Freeze Roll-on  Hand Sanitizer  Hemorrhoidal Med-Wipes  Hydrogen Peroxide  Iodine Scrub  Petroleum Jelly  Sun Screen (SPF30 min)  Towelettes (Germicidal)  Dental Floss  Oral Mirror  Medicated Gel  Oral Mirror  Tooth Brush-Paste  Tooth Pick  Tweezers  Thermometer  Thermometer  Tweezers  Thermometer  Thermometer  Tweezers  Thermometer  Tweezers  Tweezers  Thermometer  Therefore  Thermometer  Therefore  Therefore  Therefore  Thermometer  Therefore  Therefore  Thermometer  Therefore  Theref	Analgesic Crème	Cholesterol	Super Glue	
pray Denture Needs Tweezers Insulin & Tester Other Prescription Meds  Wipes  Oral: Benzo-Jel min) Dental Floss Eidal) Lip Balm Medicated Gel Oral Mirror Hypo Tear Drops Oral Mirror Hypo Tear Ointment Tooth Brush-Paste Eye Scrub	Antiseptic Medic Spray  Ben Gay Ointment  Bio-Freeze Roll-on  Hand Sanitizer  Hemorrhoidal Med-Wipes  Hydrogen Peroxide  Iodine Scrub  Petroleum Jelly  Sun Screen (SPF30 min)  Towelettes (Germicidal)  Dental Floss  Oral Mirror  Tooth Brush-Paste  Tweezers  Tester  Hemorrhoidal Meds  Dental Floss  Eye Care:  Hypo Tear Drops  Hypo Tear Ointment  Tooth Brush-Paste  Eye Scrub  Tooth Pick		Contact Lens Supplies		
Insulin & Tester Other Prescription Meds  Wipes  Oral: Benzo-Jel min) Dental Floss Eddal) Lip Balm Medicated Gel Oral Mirror Hypo Tear Ointment Tooth Brush-Paste Eye Scrub	Ben Gay Ointment Bio-Freeze Roll-on Hand Sanitizer Hemorrhoidal Med-Wipes Hydrogen Peroxide Iodine Scrub Petroleum Jelly Sun Screen (SPF30 min) Towelettes (Germicidal)  Lip Balm Medicated Gel Oral Mirror Hypo Tear Drops Oral Mirror Hypo Tear Ointment Tooth Brush-Paste Tooth Pick	Antiseptic Medic Spray	* *	Tweezers	
-Wipes  Oral: Benzo-Jel min) Dental Floss Eidal) Lip Balm Medicated Gel Oral Mirror Hypo Tear Ointment Tooth Brush-Paste Eye Scrub	Bio-Freeze Roll-on Hand Sanitizer Hemorrhoidal Med-Wipes Hydrogen Peroxide Iodine Scrub Petroleum Jelly Sun Screen (SPF30 min) Towelettes (Germicidal)  Dental Floss  Indicated Gel Doral:  Medicated Gel Doral Mirror Doral Mirro		Insulin & Tester		
-Wipes  Oral: Benzo-Jel min) Dental Floss Eidal) Lip Balm Medicated Gel Oral Mirror Hypo Tear Ointment Tooth Brush-Paste Eye Scrub	Hand Sanitizer Hemorrhoidal Med-Wipes Hydrogen Peroxide Iodine Scrub Petroleum Jelly Sun Screen (SPF30 min) Towelettes (Germicidal)  Lip Balm Medicated Gel Oral Mirror Hypo Tear Drops Hypo Tear Ointment Tooth Brush-Paste Eye Scrub Tooth Pick		Other Prescription Meds		
Oral:       Benzo-Jel       min)     Dental Floss       Eidal)     Lip Balm       Medicated Gel     Hypo Tear Drops       Oral Mirror     Hypo Tear Ointment       Tooth Brush-Paste     Eye Scrub	Hydrogen Peroxide  Iodine Scrub  Petroleum Jelly  Benzo-Jel  Sun Screen (SPF30 min)  Towelettes (Germicidal)  Lip Balm  Medicated Gel  Oral Mirror  Hypo Tear Drops  Oral Mirror  Hypo Tear Ointment  Tooth Brush-Paste  Eye Scrub  Tooth Pick	Hand Sanitizer			
Oral:Benzo-Jelmin)Dental Flosscidal)Lip BalmMedicated GelHypo Tear DropsOral MirrorHypo Tear OintmentTooth Brush-PasteEye Scrub	Hydrogen Peroxide  Iodine Scrub  Petroleum Jelly  Benzo-Jel  Sun Screen (SPF30 min)  Towelettes (Germicidal)  Lip Balm  Medicated Gel  Oral Mirror  Hypo Tear Drops  Oral Mirror  Hypo Tear Ointment  Tooth Brush-Paste  Eye Scrub  Tooth Pick	Hemorrhoidal Med-Wipes			
Oral:Benzo-Jelmin)Dental Flosscidal)Lip BalmMedicated GelHypo Tear DropsOral MirrorHypo Tear OintmentTooth Brush-PasteEye Scrub	Iodine Scrub Petroleum Jelly Benzo-Jel Sun Screen (SPF30 min) Dental Floss Towelettes (Germicidal) Lip Balm Medicated Gel Oral Mirror Hypo Tear Drops Oral Mirror Hypo Tear Ointment Tooth Brush-Paste Eye Scrub Tooth Pick				
min) Dental Floss  Eidal) Lip Balm  Medicated Gel  Oral Mirror  Tooth Brush-Paste  Dental Floss  Eye Care:  Hypo Tear Drops  Hypo Tear Ointment  Eye Scrub	Sun Screen (SPF30 min)  Towelettes (Germicidal)  Lip Balm  Medicated Gel  Oral Mirror  Tooth Brush-Paste  Tooth Pick  Dental Floss  Eye Care:  Hypo Tear Drops  Hypo Tear Ointment  Eye Scrub		Oral:		
Eidal)  Lip Balm  Medicated Gel  Oral Mirror  Tooth Brush-Paste  Eye Care:  Hypo Tear Drops  Hypo Tear Ointment  Eye Scrub	Towelettes (Germicidal)  Lip Balm  Medicated Gel  Oral Mirror  Tooth Brush-Paste  Tooth Pick  Eye Care:  Hypo Tear Drops  Hypo Tear Ointment  Eye Scrub	Petroleum Jelly	Benzo-Jel		
Eidal) Lip Balm Medicated Gel Hypo Tear Drops Oral Mirror Hypo Tear Ointment Tooth Brush-Paste Eye Scrub	Towelettes (Germicidal)  Lip Balm  Medicated Gel  Oral Mirror  Tooth Brush-Paste  Tooth Pick  Eye Care:  Hypo Tear Drops  Hypo Tear Ointment  Eye Scrub		Dental Floss		
Medicated Gel Hypo Tear Drops Oral Mirror Hypo Tear Ointment Tooth Brush-Paste Eye Scrub	Medicated Gel Hypo Tear Drops Oral Mirror Hypo Tear Ointment Tooth Brush-Paste Eye Scrub Tooth Pick	Towelettes (Germicidal)	Lip Balm	Eve Care:	
Oral Mirror Hypo Tear Ointment Tooth Brush-Paste Eye Scrub	Oral Mirror Hypo Tear Ointment Tooth Brush-Paste Eye Scrub Tooth Pick	,	1		
Tooth Brush-Paste Eye Scrub	Tooth Brush-Paste Eye Scrub Tooth Pick		Oral Mirror	1	
	Tooth Pick		Tooth Brush-Paste	**	
1 UUII I ICK	50 Uses for Baking Soda		Tooth Pick		
	50 Uses for Baking Soda				
	pH control & balance Formica countertop cleaner Canvas cleaner	50 Multipu pH con	Medicated Gel Oral Mirror Tooth Brush-Paste Tooth Pick  O Uses for Bak  Cloth diaper cleaner Formica countertop cleaner	Hypo Tear Drops Hypo Tear Ointment Eye Scrub  ing Soda  Carpet & upholstery cleaner	
Heartburn/GERD relief  BBQ surface cleaner  Detergent power booster  DIY Toothpaste  Tooth whitener  Retainer & denture cleaner  Improves kidney function  May prevent kidney stones  Linen freshener  Helps symptoms of gout  Mouth freshener  Facial scrub  Bee & jellyfish sting relief  Body exfoliator  Skin softener  Polishes silver  Shoe cleaner odor killer  Windshield rain repellent  Vacuum cleaner odor killer  Sweeten tomatoes (add to soil)  Skin softener  Shoe cleaner  Sponge freshener  Pet hair conditioner	Foot baths Microwave cleaner Fruit & vegetable wash	Insect Sunbur Fire ex Handwi	aths Microwave cleaner bite & itch soother Sink, toilet, tub cleaner n & windburn relief Mirror & window cleaner tinguisher Vinyl floor cleaner ash (strong odors) Car surface cleaner rash relief Grease remover	Fruit & vegetable wash Fluff up omelletes Sprinkle on beans to reduce gas	

12

<b>Grab &amp; Go Emergency Supplies</b>			(FAM-5) Date:		_
Important Documents/Financial:	Qty	<u>Ck</u>	Foul - Cold WX Gear:	<b>Oty</b>	Ck
Birth Certificate			Boots, Rubber		
Business Card file			Gloves & Cap		
Cash (Extra) & Travelers Checks			Parka - Warm Coat/Jacket		
Check Books			Rain Pancho/Rain Suit		
Computer Backups & Software			Clothing & Personal Care:		
Credit Cards			1 Extra Pair of Shoes per person		
Daytimer - Day Planner			1 Towel & Wash Cloth per Person		
Financial Documents			3 Complete Change of Clothes per person		
ID Cards - Pass Port			Personal Care Items (Dop Kit - Make Up Bag)		
Insurance Policies:			Sleep Gear:		
Auto			Sleeping Bag or 2 Blankets & Pillow (ea person)		
Home Owners/Rental			Air Mattress w/repair kit		
Flood			Food Prep - Cleaning - Other Items:		
Medical/Dental			Books, Games, Puzzels, etc		
Life & Accident			Can Opener (manual)		
MEDICARE - Insurance Cards			Chlorine Bleach (unsented)		
Extra glasses/contacts			Eye/Medicine Dropper		
Hearing Aid w/extra batteries			Fire Extinguisher (ABC)		
			Food Prep/Storage items		
			Matches - Lighter		
Lightes/Radio/Camera/Phone:			Mess Kits & Utensiles		
2 Way Radios w/chargers			Moist Towelettes		
Batteries (D-C-AA-AAA-9V) 1 pk ea:			Paper & Pencil		
Camera, Digital /charger & extra batteries			Paper Plates & Cups		
Cell Phone w/chargers			Paper/cleaning items		
Compass & Whistle			Personal/Work items		
Flashlight w/extra batteries			Plastic Trash Bags		
Lantern w/extra batteries			Tools/Equip		
Hunting Knife (folding)			<b>Evacuation Reqmts:</b> 5 days/pers		
Multi tool			Food & Ice Storage:		
NOAA Radio w/extra batteries			Ice Chest & Water Container		
Portable Radio & batteries			Water:		
Totalio Radio de ballerres			5 Liters per day per person (x pers)		
<b>Medications - Personal Care Items</b>			Food:		
See Universal Medications Form (FAM-3)			3 meals/day per person $x_{}$ for 5 - 7 days = $$		
See Oniversal Medications Form (FAM-5)			Non-Perishable Food & Snacks	_	
			IVOII-F ETISHADIE FOOD & SHACKS		
	+			+	
	+			+	
	+ +			+	
	+ +			+	
				+	
				1	
	+ +			+	
				+-	
	+-+			+-	13
					13

<b>Optional - Emergency Kit Supplies</b>			(FAM-5) Date:		
Camp Equipment:	Qty	Ck	Fuel/Oil/Etc:	Qty	Ck
All Wx Blanket			20 gal Gas (Generator) 5 gal cans		
Back Packs			10 gal Gas (Auto) 5 gal cans		
Colman Lantern			Oil (5W30W) - Auto		
Colman Stove			Oil (30W) - Generator		
Folding Chairs			Oil, Chain Saw Bar 2 gal can		
Folding Table			Propane Tank		
Tent w/stacks			Lighter		
Plastic Sheeting					
Tarps (various sizes)			Power Equipment:		
Pillow			Chain Saw w/extra Bar & Chain		
THOW					
			Gas Blower		
Tools & Equipment:			Generator w/hookup cord		
Axe/Hatchet					
Bungee Cord					
Crowbar			Non-Evac Requirements: 15 Days/pers		
Duct Tape			Water:		
FuBar Tool			5 Liters(1 gal) per day per person (x pers)		
Hammer					
Hand Saw			Ice:		
Multi-Tool					
Pliers					
Rake					
			Food.		
Rope, 25'			Food:		
Shovel (sm)					-
Tool Bag					-
Wrench (adjustable)					
				1	+
				1	+-+
					+
					+-+
					$\vdash \vdash \vdash$
					-
					<del>                                     </del>
					1
					<u> </u>
					$\sqcup$
					14

	<b>Hurricane Checklist</b>	ı	(FAM-6) Ma	rch 2019
Hur	ricane Name:		Date:	
Done	Home (Out Doors):	Done	Flashlights w/extra batteries	
20110	Board Windows/Install Shutters	2010	Food/Snacks (3-7 days ea person)	
	Brace Office Window A/C		Ice Chest w/ice	
	Cutoff Gas (optional)		ID's and Extra Cash	
	Cutoff Water (optional)		ImpDoc: Insurance- Financial - Healt	th
	Secure Garden Equipment		Medications - Baby needs - etc (3-7 c	
	Secure Out Door Furniture		NOAA Radio w/extra batteries	
	Secure Planters/Plants		Portable radio w/extra batteries	
	Secure Trash Cans		Tools: axe, crowbar, hammer, multi-t	ool
	Tie Down Storage Shed/Equipment		Work & Wx gear, gloves, etc	
	1. First Floor (Downstairs):		4. Garage:	
	Draw Blinds when storm approaches		Brace Garage Doors: Dbl & back	
	Fill Bath & Lg Containers w/water		Gas Chain saw	
	Postion Flashlighs & Lamps		Mix gas for chain saw (extra)	
	Set up NOAA radio		Move tools from shed to garage	
	Set up Portable Radio		Prepare Breakers for Gen Ops	
	Turn off A/C, Lights, Fans, etc		Prepare Gas/oil (generator)	
	Unplug all Elec Appliances/Equip		Prepare Generator	
			Turn off Main Electrical Breaker	
			Turn off Natural Gas	
	2. Second Floor (Upstairs/Office):			
	Backup Computer			
	Cover office equipment with Tarp		5. Auto:	
	Pack: ImpDoc - Ins - Financial Items		Check oil & Tire pressure	
	Unplug all office equipment		Fill w/gas & extra 10gal gas can	
			Load Evac Bags/Equip	
			Load Evac Food/Water	
	3. Prepare Your Home Shelter In-Place (SIP)		Load Evac Personal Bags	
	Located: & Society Control & Control			
	1			
	4Ltrs-1gal of Water (3-7 days each person) Blankets/pillows/towels (ea person)			
	Cell Phone - 2 Way radios			
	Ţ.			
	Change of clothes (each person)  Disaster Checklists			
	First Aid Kit			15
				15

# Part 2: Section 3: Appendices Index

**Appendix A: Emergency Food** 

**Appendix B: Emergency Water** 

**B1:** How Much Water Do You Need?

**B2: Emergency Water Purification System** 

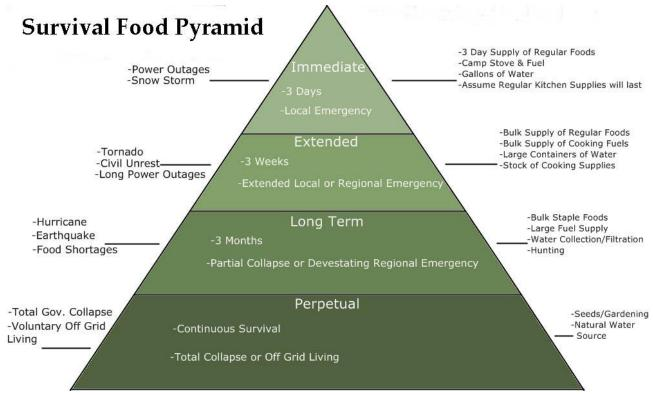
B3: LifeStraw

**Appendix C: Survival Tips** 

**Appendix D: Emergency Sanitation** 



# **Appendix A: Emergency Food**



**Food Storage and Shopping Checklist** 

Food storage needs to be done based on the total number of calories per day required by an average adult, child and whomever else is eating out of the stores. Servings should be disregarded for the purposes of emergency planning.

#### **Total Daily Calorie Needs:**

- Adult Male: 2,2000-2,400 low activity, up to 3,000 if very active
- Adult Female: 1,800-2,000 low activity, up to 2,400 if very active
- Children 2-3: 1,000 low activity up to 1,400 if very active
- Teenagers: 1,800 low activity to 2,400 if very active

Always assume you need more calories per day rather than less when planning. For most adults, carbs should account for 40% of your daily calories, fat should account for 30%, and protein should account for the remaining 30%.

Depending upon now long you're planning on having to rely on emergency rations, plan your quantities accordingly. Supplement to get needed vitamins and minerals.

## Grains/Rice (carbs)

- White Rice (200 calories per cooked cup)
- Brown Rice (215 calories per cooked cup)
- Pinto Beans (300 calories per cooked cup)

- Cereal (120 calories per cooked cup)
- Whole Wheat Crackers (120 calories per 6)
- Granola Bars (200 calories per 2 bars)

#### Vegetables and Fruits (vitamins, minerals, carbs)

- Canned Vegetables
  - Peas (117 calories per cup)
  - Carrots (36 calories per cup)
- Green Beans (40 calories per cup)
- Canned fruit
  - o Fruit cocktail (180 calories per cup)
  - Peaches (100 calories per cup)
  - o Pears (120 calories per cup)
- Dried Mixed Fruit (130 calories per ½ cup)

#### Protein and Fat

- Peanut Butter (94 calories per teaspoon)
- Canned Tuna (190 calories per can)
- Spam (90 calories per ounce)
- Canned Chicken (240 calories / cup)
- Canned Turkey (220 calories per cup)
- Corned Beef (1 slice 52 calories)
- Beef Stew w/ Potatoes (200 calories per cup)

#### Other

- 5 lbs. sugar
- 5 lbs. salt (iodized)
- 5 lbs, oats
- 10 lbs. flour
- Spices of your choice
- Multivitamins, 200 count or more

# Quick Fixes

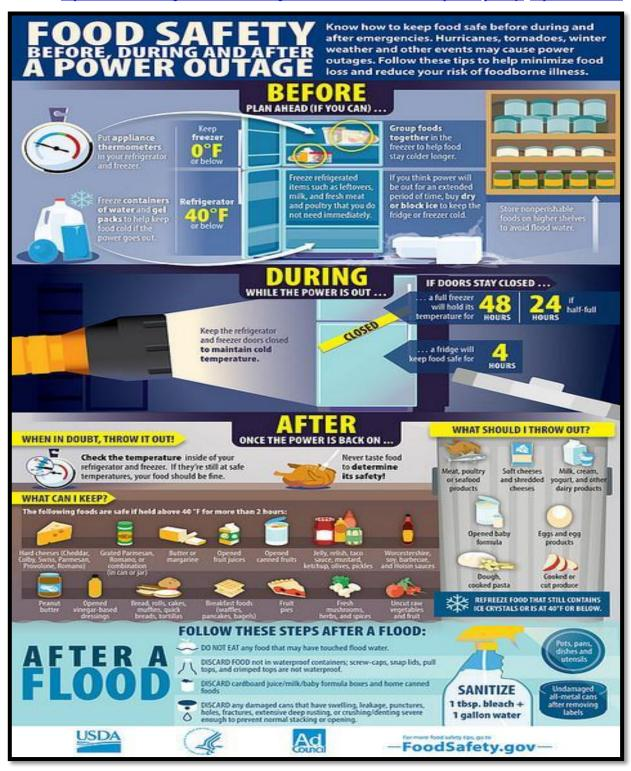
- Power bars (usually have protein, carbs, etc. on label)
- Meal replacement drinks (same as above)
- Beef jerky (70 calories per ounce)
- Trail mix (50 calories / teaspoon)

#### Water

Adults need a minimum of 1 liter of water per day, but 3 liters is recommended for an average adult male and 2.2 liters is recommended for an adult female. Assume 3 liters per day per adult to be safe. Factor in 1 additional liter for washing so, for every adult, assume 4 liters per day usage to be safe, with 3 of those being drinking water.

Collapsible water containers are excellent for storing drinking water. Washing water should always be labeled non-potable and be stored separately to avoid confusion.

Resources: http://thescienceofeating.com/food-combining-how-it-works/calories-fat-carbs-protein-per-day/http://fatsecret.com



## Part 2: Appendix: B-1

## **How Much Water Do You Need?**

The human body is 65 percent water. Water is essential to life as we know it. Water carries nutrients and hormone through the body, regulates body temperature, lubricates our eyes, and cushions joints. After 1 to 2 day without water, the brain literally starts to shrink. Researchers found that the same task will take a dehydrated person twice as long to complete as a hydrated person. After 3 to 5 days without water, organs and brain functions will shut down.

Water storage should be a part of everyone's emergency preparation. During a disaster, water lines easily can be interrupted or damaged. You might not have access to clean drinking water for several days. Authorities recommend having enough water for at least 72 hours. However, some areas remain out of water for 4 to 5 days, and others even longer.

As a general rule of thumb **store 1 Gallon per Person per Day**. For example, a family of four would need 120 gallons for one month. Keep in mind children or nursing mother might require more water. More water will be necessary for warmer climates. Water needs can double in extreme heat.

Don't forget your "fur family" when stockpiling water for a disaster. A healthy dog should drink about 1 ounce per pound of body weight. A 42 lb. Border Collie mix would need about 1/2 of a gallon per day. Cats, on the other hand, get most of their water through their food, but they still need 2-3 ounces of water per day. My family of 5, plus two dogs and cat would need about 21 gallons of clean water for 72 hours.

#### **Daily Water Use**

- 1 Gallon per person
- 1 Ounce per pound of dog
- 2-3 Ounces per cat


Store water in various sized containers. It will be extremely difficult to move a large 55-gallon drum during an evacuation. Bottled water is easy to carry. You will need 8 - 16.9 oz. water bottles per person per day. My family would need about 56 bottles of water per day.

# 3 Day Water Supply Containers

- 4.6 cases bottle water [36 (16.9 oz. water bottles) per case]
- 21- One gallon jugs
- 12 2.5-gallon rectangular jugs

## **Water Tips**

- Don't ration water unless told to by authorities. Drink what you need. Limit your water needs by reducing activity and staying cool.
- Don't drink soda, coffee, or alcohol. Caffeine and carbonation will increase your water needs.
- Avoid cloudy or questionable water. Drink the water you know is clean first. Treat the questionable water if possible. Don't become dehydrated, drink the questionable water if there are no other options.



# Part 2: Appendix: B – 2 Emergency Water Purification

In an emergency, to purify drinking water, two methods are most often used. They are boiling the water and adding chlorine (household bleach, such as Clorox) to it. This calculator determines the quantity of bleach and water mixture to meet the desired emergency water purification mixture, based on the condition of the target water. Most emergency experts and health officials suggest a mixture of 8 drops of bleach to a gallon of generally clear water for best results. Based on environment or cloudiness of the water, you may want to change the quantity of drops to 16 per gallon of cloudy or murky water. Enter the maximum possible volume of water container. The entry should be in gallons. Enter the desired drops of the bleach per gallon and select the appropriate water condition from the drop down box. Click on Calculate and read the calculated result in drops that should be added to the volume of water specified.

#### Please Remember That These Are Guide Lines

#### **Boiling Is Best**

Short of using a very high-quality water filter, this is the most reliable method for killing microbes and parasites. Bring water to a rolling boil and keep it simmering for at least several minutes. Add one minute of boiling to the initial 10 minutes for every 1,000 feet above sea level. Cover the pot to shorten boiling time and conserve fuel.

As suggested by the EPA, vigorous boiling for at least one minute (preferably more) will kill any disease causing microorganisms present in water (at altitudes above 5000 feet above sea level, boil for three to five minutes longer). The flat taste of boiled water can be improved by pouring it back and forth from one container to another (called aeration), by allowing it to stand in a closed container for a few hours, or by adding a small pinch of salt for each quart of water boiled.

## **Liquid Clorox Bleach**

As suggested by Clorox (with their permission this is an excerpt from company published documents). When boiling is not practical, chemical disinfection should be used. Common household bleach contains a chlorine compound that will disinfect water.

- Only use Regular Clorox Bleach (not Fresh Scent or Lemon Fresh). To insure that Clorox Bleach is at its full strength.
- The treated water should be mixed thoroughly and allowed to stand, preferably covered, for 30 minutes.
- The water should have a slight chlorine odor; if not, repeat the dosage and allow the water to stand for an additional 15 minutes.



• If the treated water has too strong a chlorine taste, it can be made more pleasing by allowing the water to stand exposed to the air for a few hours or by pouring it back and forth from one clean container to another several times.

In an emergency, think of this (one gallon of Regular Clorox Bleach) as 3,800 gallons of drinking water. When the tap water stops flowing, Regular Clorox Bleach isn't just a laundry-aid, it's a lifesaver. Use it to purify water, and you'll have something to drink.

It's the same in any natural disaster. As the shock wears off and the days wear on, the biggest demand is for drinking water. Time after time, relief crews hand out free Clorox Bleach with simple instructions: On how to use it to kill bacteria in your water.

#### Here are the general guidelines:

- First let water stand until particles settle. Filter the particles if necessary with layers of cloth, coffee filters, or fine paper towels. Pour the clear water into an uncontaminated container and add Regular Clorox Bleach per the below indicated ratio. Mix well. Wait 30 min. Water should have a slight bleach odor. If not, repeat dose. Wait 15 min. Sniff again. Keep an eyedropper taped to your emergency bottle of Clorox Bleach, since purifying small amounts of water requires only a few drops. Bleach must be fresh for best use and results. See below suggestions for storage bottle replacement.
- Don't pour purified water into contaminated containers. Sanitize water jugs first.
- Without water and electricity, even everyday tasks are tough. In lieu of steaming hot water, sanitize dishes, pots and utensils with a little Clorox Bleach. Just follow the directions below to keep dishes clean.
- Whether you use Clorox Bleach in an emergency or for everyday chores, it's always an environmentally sound choice. After its work is done, Clorox Bleach breaks down to little more than salt and water, which is acceptable anytime.

#### Ratio of Clorox Bleach to Water for Purification


- 2 drops of Regular Clorox Bleach per quart of water
- 8 drops of Regular Clorox Bleach per gallon of water
- 1/2 teaspoon Regular Clorox Bleach per five gallons of water. If water is cloudy, double the recommended dosages of Clorox Bleach.

**Clorox Bleach Sanitizing Solution**: To sanitize containers and utensils, mix 1 tablespoon Regular Clorox Bleach with one gallon of water. Always wash and rinse items first, then let each item soak in Clorox Bleach Sanitizing Solution for 2 minutes. Drain and air dry.

To insure that Clorox Bleach is at its full strength, rotate or replace your storage bottle minimally every three months. Clorox (regular-unscented) is a great item for your Grab & Go and/or your Auto Grab & Go kits. It comes in a 4.5oz & 2oz sizes; so you do not need to carry a big bulky bottle...don't for get to pack an eye dropper!

Part 2: Appendix: B-3

# LifeStraw





The most advanced, compact and easy to use personal Water filter available today. Drink directly from a Fresh water source or your container. It removes: 99.999% of Bacteria (i.e. E-coli, Salmonella, etc) 99.9% of Protozoa (i.e. Giardia lambila, etc)

Filters: 264 gallons / 1,000 liters to 0.2 microns Ultra-light: 2 oz. - No Pumping - No Chemicals



# Part 2: Section 3

# **Appendix C**

# **Survival Tips**

**1-Solar Lights:** When the power goes out you don't need a flashlight or candles; use the Solar Lights that you have in your yard to light your home. Put them in a 20oz soda bottle with some sand or gravel in the bottom for stability. Solar light should last all night; in the morning put back out in yard to recharge...Simple, Green, and Cost Effective!

- **2 Water Purification:** Use the following ratio's of Clorox Bleach to purify water, if water is cloudy, double the recommended dosages:
  - ➤ 2 drops of Regular Clorox Bleach per **quart** of water.
  - > 8 drops of Regular Clorox Bleach per gallon of water.
  - ➤ 1/2 teaspoon Regular Clorox Bleach per **five gallons** of water.

Only use Regular Clorox Bleach (not Fresh Scent or Lemon Fresh). To insure that Clorox Bleach is at its full strength, rotate or replace your storage bottle minimally every three months. Clorox (regular-unscented) is a great item for your Grab & Go and/or your Auto Grab & Go kits. It comes in a 4.5oz & 2oz sizes; so you do not need to carry a big bulky bottle...don't for get to pack an eye dropper!

- 3 Let Your Family Know that You are Safe: If your community has experienced a hurricane, or any disaster, register on www.redcross.org/safeandwell to let your family and friends know about your welfare. If you don't have Internet access, call 1-866-GET-INFO to register yourself and your family.
- **4 Water Heater Protection:** Unsecured water heaters may fall over, rupturing rigid water and gas connections. If your water heater does not have two straps around it that are screwed into the studs or masonry of the wall, then it is not properly braced. This illustration shows one method of bracing a water heater. Bracing kits are available that make this process simple. Have a plumber install flexible (corrugated) copper water connectors, if not already done.
- **5 Head and Eye Protection:** Many disasters involve flying debris and/or collapsing structures, which may cause severe injuries or death. To protect yourself it is recommended that you positioned in or near your "in-place shelter" protective head gear such as a bike helmet or "hard hat"; safety goggles, gloves; and a flashlight for each family member. These maybe store in a small bag for each family member. Thrift stores have bike helmets cheap!
- 6 **Shelter-in-Place** (**SIP**): One of the instructions you may be given in an emergency is to shelter-in-place (SIP). This means you should stay indoors until authorities tell you it is safe or you are told to evacuate.
  - Select a small, interior room, with no or few windows.
  - Close and lock all windows and exterior doors.
  - Turn off all fans, heating and air conditioning systems. Close the fireplace damper.
  - Bring your family disaster supply kit and make sure the radio is working.

- Bring your pets.
- It is ideal to have a hard-wired telephone in the room you select (cellular telephone equipment may be overwhelmed or damaged during an emergency)
- Use duct tape and plastic sheeting (heavier than food wrap) to seal all cracks around the door and any vents into the room.
- Listen to your radio or television for further instructions or updates.
- If you are in your car, close windows and turn off vents and air conditioning.

**7– Grab & Go Bag:** A component of your disaster kit is your Grab & Go Bag. Put the following items together in a backpack or another easy to carry container in case you must evacuate quickly. Prepare one **Grab & Go Bag for each family member** and make sure each has an I.D. tag. You may not be at home when an emergency strikes so keep some additional supplies in your car and at work, considering what you would need for your immediate safety.

- Flashlight battery & crank up
- Radio battery & crank up
- Batteries
- Whistle
- Dust mask
- Pocket knife
- Emergency cash in small denominations and quarters for phone calls
- Sturdy shoes, a change of clothes, and a warm hat
- Local map
- Some water and food
- Permanent marker, paper and tape
- Photos of family members and pets for re-identification purposes
- List of emergency point-of -contact phone numbers
- List of allergies to any drug (especially antibiotics) or food
- Copy of health insurance and identification cards
- Extra prescription eye glasses, hearing aid or other vital personal items
- Prescription medications and first aid supplies
- Toothbrush and toothpaste
- Extra keys to your house and vehicle

#### **8 – Pets:** Have a Pet Plan

- Keep a collar, current license and up-to date ID tags on your pet at all times.
- Consider having your pet micro-chipped.
- Make sure your pet is comfortable being in a crate, box, cage, or carrier for transport.
- Keep an updated list of trusted neighbors who could assist your animals in case of an emergency.
- Tighten and secure latches on birdcages.
- Fasten down aquariums on low stands or tables.
- Make a Grab & Go Bag for each pet. Include:
  - Sturdy leashes and pet carriers. A pillowcase is a good option for transporting cats and other small animals.
  - o Muzzles for dogs.
  - o Food, potable water and medicine for at least one week
  - o Non-spill bowls, manual can opener and plastic lid
  - o Plastic bags, litter box and litter

- o Recent photo of each pet
- Names and phone numbers of your emergency contact, emergency veterinary hospitals and animal shelters
- **9 Food:** When a disaster occurs, you might not have access to food, water and electricity for days, weeks or even months. Store enough emergency food to provide for your family for a minimum of 6-12 months. Buy smart, purchase 2 for 1 special's & use coupons. Have a manual can opener!
  - Store food items that are familiar, rather than buying special emergency food. Consider any dietary restrictions and preferences you may have.
  - Ideal foods are: Shelf-stable (no refrigeration required), low in salt, and do not require cooking (e.g. canned fruit, vegetables, peanut butter, jam, low-salt crackers, cookies, cereals, nuts, dried fruit, canned soup or meats, juices and non-fat dry milk).
  - Mark a rotation date on any food container that does not already have an expiration date on it.
  - Include baby food and formula or other diet items for infants or seniors.
  - Store the food in airtight, pest-resistant containers in a cool, dark place.
  - Most canned foods can safely be stored for at least 18 months. Low acid foods like meat products, fruits or vegetables will normally last at least 2 years. Use dry products, like boxed cereal, crackers, cookies, dried milk or dried fruit within six months.
- **10 Water:** In a disaster, water supplies may be cut off or contaminated.
  - Store enough water for everyone in your family to last for at least 5 days.
  - Store one gallon of drinking water per person, per day.
  - Three gallons per person per day will give you enough to drink and for limited cooking and personal hygiene. Remember to plan for pets.
  - If you store tap water for drinking:
    - O Tap water from a municipal water system can be safely stored without additional treatment.
    - o Store water in food grade plastic containers, such as clean 2-liter soft drink bottles.
    - o Heavy duty, reusable plastic water containers are also available at sporting goods stores.
    - o Empty milk bottles are not recommended because their lids do not seal well and bottles may develop leaks.
    - Label and store in a cool, dark place. Replace water at least once every six months, but do not discard; keep for washing and toilets.
  - If you buy commercially bottled "spring" or "drinking" water:
    - o Keep water in its original container, and don't re-store a bottle once it's opened.
    - Store in a cool, dark place.
- 11 First Aid & Medications: In any emergency, you or a family member may be cut, burned or suffer other injuries. Keep the following basic first aid supplies so you are prepared when someone is hurt.
  - Two pairs of disposable gloves
  - Sterile dressings to stop bleeding
  - Cleansing agent/soap and antibiotic towelettes to disinfect
  - Antibiotic ointment to prevent infection
  - Burn ointment
  - Adhesive bandages in a variety of sizes
  - Eye wash solution to flush the eyes or as general decontaminant
  - Scissors and needle and thread.
  - Over-the-counter medicines such as Aspirin or other pain reliever, laxative, anti-diarrhea medication
  - Prescription medications you take every day such as insulin, heart medicine, or asthma inhaler
  - Prescribed medical supplies such as glucose monitoring equipment or blood pressure monitors.

#### 12 – Children and the Family Evacuation Plan:

- Include your children in family discussions and planning for emergency safety.
- Teach your children their basic personal information so they can identify themselves and get help if they become separated from a parent or guardian.
- Prepare an emergency card with information for each child, including his/her full name, address, phone number, parents work number and out of state contact.
- Know the policies of the school or daycare center your children attend. Make plans to have someone pick them up if you are unable to get to them.
- Regularly update your child's school with current emergency contact information and persons authorized to pick up your child from school.
- Make sure each child knows the family's alternate meeting sites if you are separated in a disaster and cannot return to your home.
- Make sure each child knows how to reach your family's out-of-state contact person.
- Teach children to dial their home telephone number and Emergency 9-1-1.
- Teach children what gas smells like and advise them to tell an adult if they smell gas after an emergency.
- Warn children never to touch wires on poles or lying on the ground.
- Role-play with children to help them remain calm in emergencies and to practice basic emergency responses such as evacuation routes, and Earthquake: Drop, Cover & Hold and Stop, Drop & Roll.

# 13 – Emergency Radio & Flashlight: Have crank-up flashlights & radio, they do not need batteries.





**14 – Security:** Personal Protection, Self Defense, and Property: hunting and fishing.



**15 – Emergency Tools:** Axe, shovels, rake, etc.

16 - Emergency Gardening: Seeds, tools, fertilizer, security

## Part 2: Section 3

# Appendix D

# **Emergency Sanitation and Hygiene**

You have your food and water storage, but have you considered how important sanitation and hygiene will be in the event of an emergency? Improper hygiene can cause an infectious disease outbreak, escalating emergency situations. Here are some tips for creating your family's sanitation/hygiene plan.

#### **Bathroom Activity**

Take a few days to see how many times your family uses the toilet in one day. See how many diapers are used. Note how quickly you go through bar or gel soap. This information will determine the supplies you need to keep on hand. Items you'll need to help you with bathroom sanitation:

- Portable toilet- A portable potty lid fits over a bucket.
- Potty bags Sealable, double layer bags with bio-gel can help keep your family clean. These bags can be thrown away at an approved facility (not in normal trash cans).
- Hand sanitizer
- Soaps
- Toilet paper/wipes
- Feminine hygiene products
- Diapers/wipes
- Disposable gloves

#### **Bathing**

It is a good idea to designate some of your water storage for bathing and hygiene. Whether you want to use a separate container or calculate your water needs with the storage you already have, remember that water for hygiene is an important item to have on hand. Here are some items to keep for bathing storage:

- Cleansing cloths- Whether or not you have a baby in your home, baby wipes are great to have on hand for fast, waterless baths.
- Dry shampoo- This can extend the time between showers
- Body wash/body soap
- Razors
- Shampoo/Conditioner, etc.
- Lotion to prevent cracked skin

#### Cleaning

You will want to have a good amount of cleaning supplies on hand. A disinfected house will help prevent the spread of disease. Important items to keep on hand: Water purification tablets/water preserver.

- Bleach While bleach is not recommended for water purification due to conflicting dilution information, it can be used if another water purification is not available.
- Disinfecting spray Disinfecting spray is an important thing to keep on hand to spray on door handles and other high traffic areas. This can help stop the spread of most germs.

#### Misc

Be ready to hand wash clothes, dish rags, etc. If your washing machine is out of commission or uses too much water, a wash basin will be a great asset. Keep liquid or powder detergent on hand so you can hand wash. Also, if you have space, you might want to store a drying rack.

# **Emergency Honey Bucket Toilet**

When you lose power during a major storm or an earthquake and the waste disposal pumping station quit working...what are you going to do? The Honey Bucket Toilet is the perfect for your emergency preparedness plan or for use when camping or hunting.

#### Build or Purchase a Toilet Set

- For use in an emergency or where toilet facilities are unavailable
- 1 x Removable toilet seat or an "over toilet aid seat"
- 1x 5 gallon bucket
- 1x blue gel (12 oz., scoop included)
- 1x Biodegradable liners (10 pack)
- 1x Biohazard bag
- 1x nitrile gloves (pair)
- 1x 2 oz. hand sanitizer

#### How to Use

- Place biodegradable liner inside the 5 gallon honey bucket
- Place honey bucket toilet seat on the bucket
- Add 1 scoop of blue gel inside the liner before use
- After use, gently agitate the bucket to mix blue gel with liquid waste
- Allow 5 to 10 minutes for liquid waste to gel
- Dispose

#### Caution:

- Avoid contact with eyes, skin, and clothes
- Harmful if swallowed
- Eye contact: flush eyes with water for at least 15 minutes
- Skin contact: wash with soap and water. Remove any contaminated clothing.
- Ingestion: contact poison control

#### Ingredients:

- Sodium Polycrylate
- Hydroxymethyl
- Nito
- Propanediol





# When Disaster Strikes You Are Not Alone



